

MONTHLY MEMBERSHIP PROGRESS REPORT

District 14 K

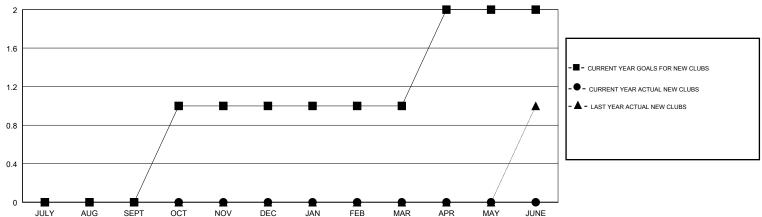
Results as of: 01/31/2018




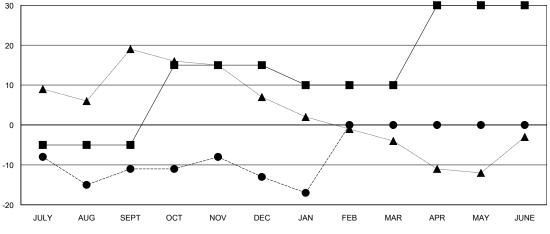
GMT CA

Clubs				Members			
RESULTS FOR 2017-2018				RESULTS FOR 2017-2018			
QUARTER	NEW CLUB GOAL	NEW CLUBS	DROPPED CLUBS	QUARTER	MEMBER GROWTH NET GOAL	MEMBER GROWTH ACTUAL	DROPPED MEMBERS ACTUAL (including transfers)
JULY/AUG/SEPT	0	0	0	JULY/AUG/SEPT	-5	11	20
OCT/NOV/DEC	1	0	0	OCT/NOV/DEC	20	14	15
JAN/FEB/MAR	0	0	0	JAN/FEB/MAR	-5	9	13
APR/MAY/JUNE	1	0	0	APR/MAY/JUNE	20	0	0









-=-	MEMBER	GROWTH I	NET GOAL		
-•-	MEMBER	GROWTH	ACTUAL		
- 🛦 -	LAST YE	AR MEMBE	ERSHIP AC	TUAL	

DROPPED CLUBS: 0	
DROPPED MEMBERS	
DECEASED	11
CLUB CANCELLED	0
OTHER	37
TOTAL	48

16 CLUBS OF 34 ADDED 1 OR MORE	
NEW MEMBERS	

MALE FEMALE Women Percentage Fiscal	622 (71.09%) 253 (28.91%) Year Goal: 30%	
TOTAL FAMILY UNIT MEMBE	ERS	142
FAMILY MEMBERS PAYING	HALF	73

GENDER DISTRIBUTION

CLICK HERE FOR CUMULATIVE

MEMBERSHIP DATA